



## FOUR-WAY SQUARE CLAPPER INLET



Figure No. 6290-6294

An Auxiliary Inlet Connection with 1,000 G.P.M. minimum inlet capacity. Flush design enhances appearance and provides unobstructed passage.

**STANDARD EQUIPMENT:** Cast brass four-way square inlet body with drop clappers on each inlet and 6" outlet connection as selected by figure number; brass plate with branding as selected; 3" hex female NPT x 2 1/2" pin lug swivel female fire dept. thread inlet connection (can be furnished with 3" fire dept. thread when required); with plugs and chains. **SPECIFY BODY STYLE, BRANDING AND THREAD.** 

**BRANDING:** "Standpipe", "Auto Spkr.", "Combination Standpipe and Sprinkler Systems", "Dry Standpipe". Special lettering available.

FINISH: Polished Brass

**OPTIONAL FINISHES:** 

PC - Polished Chrome Plated

Fig. No.	Body Style
6290	Back Outlet
6291	Top Outlet
6292	Right Side Outlet
6293	Left Side Outlet
6294	Bottom Outlet

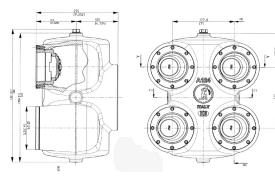
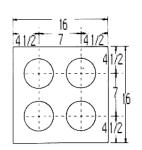
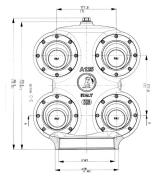


Diagram of 6290 Body





**Diagram of 4-Way Square Plate** 

Diagram of 6291-6294 Body